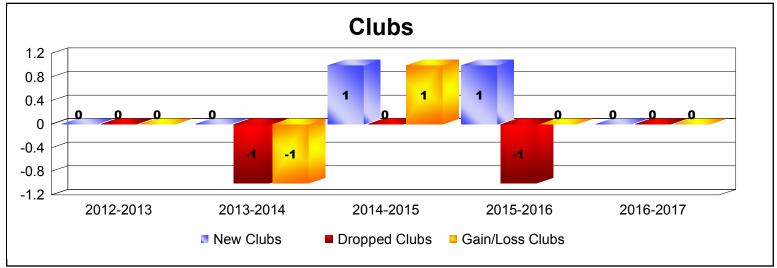
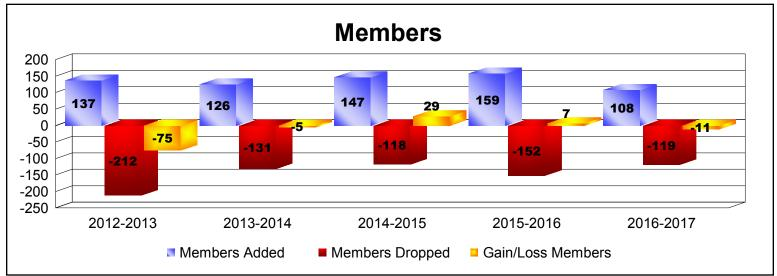
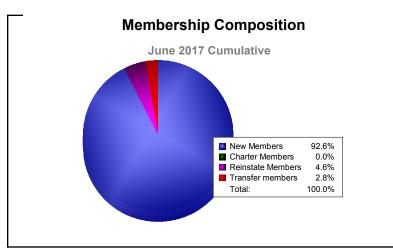
District 110BZ

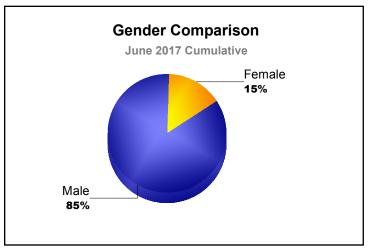
As of June 2017 Cumulative

Year	New Clubs	Dropped Clubs	Gain/ Loss Clubs	New Members	Charter Members	Reinstate Members	Transfer Members	Total Member Added	Total Members Dropped	Gain/ Loss Members
2012-2013	0	0	0	129	0	3	5	137	-212	-75
2013-2014	0	-1	-1	112	0	5	9	126	-131	-5
2014-2015	1	0	1	112	20	5	10	147	-118	29
2015-2016	1	-1	0	126	21	11	1	159	-152	7
2016-2017	0	0	0	100	0	5	3	108	-119	-11
Average	0	0	0	116	8	6	6	135	-146	-11









MBR0065 Page 1 of 1 7/21/2017 12:49:40PM